RYERSON UNIVERSITY


Demystifying Your Thesis

Instructions on how to report "it"

Department of Computer Science

Graduate Programs in Computer Science

It starts with a Thesis Statement



phd.stanford.edu/comics JORGE CHAM OTHE STANFORD DAILY

TO BE CONTINUED!

Department of Computer Science



What is a Thesis Statement?

- a statement made as a premise to be maintained or proved.
 - declares what you believe.
 - It is what you intend to prove/show compelling evidence in support of.
- The thesis is written with two goals in mind;
 - 1. Thorough exploration is possible, and
 - 2. It can be defended.



All your work happens and...



Department of Computer Science



You Write a Thesis Document

• A thesis document

- Is a cogent description of
 - Your thesis statement and research contributions
 - What the literature says about your thesis topic
 - Describes your artifacts
 - How you measured them
 - Summary and future work

• The document is a tool

- Used by you to defend your thesis statement
- Used by your examination committee to attack your thesis
- Used by humanity as a record of new knowledge



Thesis Documents have Rules

- These can be found at
 - http://www.ryerson.ca/graduate/policies/docu ments/SGS_Thesis_Regulations_000.pdf
- Rules for everything that goes in your doc.
- Most important rule
 - "Theses and dissertations that do not conform to these regulations will not be accepted by the School of Graduate Studies or by the National Library for microfilming."



Some facts

- The regulations speak mostly of items you don't really care about.
- Your thesis document is an embodiment of what you did.

– Make it a good read.

- Most professors know little to nothing about the actual process of putting together a thesis.
 - They will not admit this
- The following guidelines are for a "normal" thesis.
- The cruelest moments occur at final inspections by the Program Administrator.

Department of Computer Science



Content that is your thesis document

- Front Matter
- Chapter 1 Introduction
- Chapter 2 Literature Review
- Chapter 3 Your Artifact(s)
- Chapter 4 Experiments and Analysis
- Chapter 5 Summary, Future Work
- Back Matter



Front Matter

- Title page
- Author's declaration
- Abstract
- Acknowledgements
- Dedication (if included)
- Table of Contents
- List of Tables
- List of Plates
- List of Figures
- List of Illustrations
- List of Appendices



Back Matter

- Appendices
- Endnotes/Reference List/Bibliography
- Glossary
- Index



Chapter 1- Introduction

- Provide your thesis statement
 - Usually in the first paragraph
- Provide a brief introduction to the field of your thesis statement
 - Set the stage relative to your thesis statement
- Explicitly states your "Research Contributions"
- States how the rest of the document is organized (recommended)
 - Foreshadow anything that the reader should be aware of in your document




What is a "Research Contribution"?

- Research
 - systematic investigation concerning a subject in order to establish significant <u>new knowledge</u>.
- Contribution
 - <u>Items given by an actor to others</u>.
- Research Contribution
 - The actor's significant new knowledge given to humanity
 - We shall refer to Research Contributions as "it"



Research Contribution Metaphors for "it"



Department of Computer Science



Chapter 2 - Literature Review and Necessary Background

- Discuss what everyone else has done that is related to your thesis statement
- Cite all pertinent literature
 - Reader can go here if they need something
 - Lean toward peer-reviewed, academically available publications
 - Publications should be "new " unless they are seminal works
- Cite all work that the reader will need to know about in order to determine the merits of your work.
 - Show what is critical in this chapter
 - If it is important but big, put it in an appendix
- The literature review is where you disclose to the reader the "academic tools" you will use to make your case.
- This chapter describes the context and tools "before it" was made



Chapter 3 - What you did-your artifacts

- Tell them what you thought up
 - Theories, algorithms, tests
- Tell them what you built
 - Materials, methods, procedures, programs
- Put all the necessary big stuff in appendices
 - Program code, example data
- Disclose what you used from others
 - Tell them to look in chapter 2 for details
- Make sure you explain how it all hangs together
 - Assume the reader knows nothing about what you did
 - Not a bad assumption
- This chapter is about how it "should" work



Chapter 4 - Experiments, Results and Analysis

- What did you do with all your tools?
 Describe the experiments in detail
- What results did you get?
 Here is where the data goes
- What do the results mean?
 - Here is where you use the data to support your thesis claims about research contributions
- Tie it all back to your thesis statement?
 - How do your results support your thesis statement and your research contributions?
 - Make sure you disclose what worked and what didn't

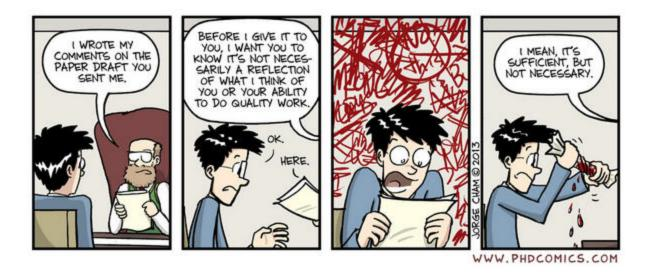
Departure is all about how it "did" wo

Chapter 5 - Summary and Future Work

- Tell the reader what you did in the form of a summary
- Restate your thesis statement
- Tell the reader how your results support your research contributions
- Tell the reader potentially fruitful areas where your work can be extended because your work will now be another tool for others to use.
- This chapter is all about bragging and how it "could" work



Do not get Discouraged!





Useful Tips

- Have a native-English speaker read your thesis to see if it makes sense
- Write in this order if possible
 Chapter 2 + bib, 4, 3, 5, 1, everything else
- Do not keep handing in a slightly different version to your supervisor
- Do not time it so you defend in the summer or really really near the end of term
- A picture is worth a thousand words

